# 



**Heat Output** 

Efficiency

10.8kW av

64% av

Morsø created the 6600 series with the concept of wanting something more then just a functional heating appliance, they wanted a challenging interpretation of style and function, and to set new standards that captivates the viewer with a surprising elegance.

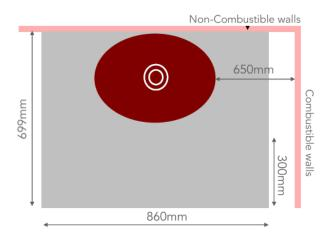
The convector stoves artistic expression sets it apart from the crowd. Its combination of cast-iron, glass and its elliptical shape is complimented by a unique double door maximising the glass area, and providing a 180-degree view of the flames. This is then further enhanced by gold tinted vermiculite bricks decorated with the Morsø squirrel, proving that this is a genuine Morsø product.

Behind the glass Morsø has an improved air supply, better insulation chamber and has developed a combustion technology that uses preheated air to ensure a higher temperature in the firebox, so that almost all the flue gases are burnt, which results in both a more environmentally friendly combustion and better fuel economy.

Danish design has been delighting the world for many years, and the architects and designers at Morso have made Danish design a real talking point. In 1915 Morso received the honour of being appointed to the Royal Danish Court. This prestigious appointment means that the products produced are held to the highest standards of quality.


## Clearances

	Width	Depth	Thickness
Hearth depth inc 300 in front. Thickness: Equal to 6mm cement sheet	860	699	6

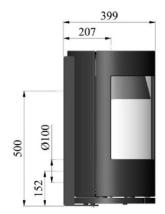


Flue Shield Configuration	Rear	Side	Front	Corner
No shielding	-	650	300	-

CLEARANCES BASED ON INSTALLATION HAWKWIND 6" TRIPLE SKIN FLUE KIT [the 6670 must be mounted against a non-combustible structurally sound wall]



Dimensions





## **Features**

#### STANDARD FEATURES

- Tertiary air system that draws air up the back of the fire and then injects it to the upper chamber to burn of excess gases
- Cast-iron casting
- Double doors enhanced by gold tinted vermiculite bricks
- Discreet hidden door handles blend in with the design of the stove
- Superior air wash system keeps the glass clean for unparalleled fire viewing
- Convection system that ensures a steady and even flow of hot air throughout the room
- Rugged ash pan made of heavy gauge steel
- Vertical smoke exit through the top with the option to switch to a Horizontal smoke exit through the Rear
- Weight: 120kilos
- Maximum log width : 300mm
- Flue Spigot Size : Ø 150mm 6inch
- Internal Firebox : 440[w] x 230[d] x 332-360[h]
- Viewing Area : 290[w] x 366[h] each .
- Rear Flue Centre to Floor : 860mm includes minimum 360mm from base to floor
- Warranty : Limited 10 years manufactures

### **OPTIONAL ACCESSORIES**

- Morso Conform Firetool Set [62906121] •
- Morso Ash & Storage Bucket [62905700]
- . Morso Firewood Box with Carrier [62920521]

Information supplied is to assist you in your choice of a suitable fire. It is not intended to be all the information required to install the fire and does not replace the installation manual which provides more detailed information. In the interest of product development Morso reserves the right to change specifications without prior notice.

All measurements are in millimetres unless otherwise stated.